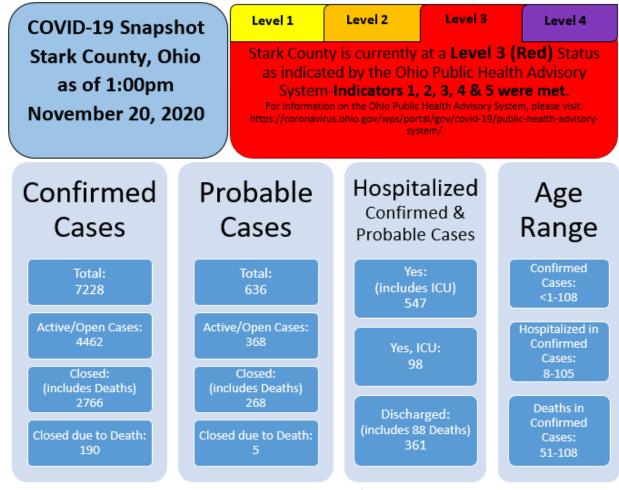
A joint collaboration between Stark County Public Health Agencies:

Alliance City Health Department Massillon City Health Department Canton City Public Health

Stark County Health Department

Stark County, Ohio November 20, 2020 Epi Report



All data contained is preliminary and is subject to change as more information is reported to Ohio Department of Health (ODH). Data presented in this document is based on data as of 11.20.2020 1:00 pm (for Stark County data) and/or 2:00pm (for Ohio data). Cases from previous days are likely to change as more information is entered. Caution should be exercised as data is subject to change. Numbers may differ from ODH depending on time data was accessed.

For questions regarding this report, please contact: Amanda Archer, MPH <u>aarcher@cantonhealth.org</u> Jessica Boley, RD, LD <u>jboley@cantonhealth.org</u> Chelsea Sadinski, MPH <u>SadinskiC@starkhealth.org</u>







 \neg

Page.

A joint collaboration between Stark County Public Health Agencies Final 11.20.2020

Stark County Epi Situational Report - COVID-19 Table 1 as of: 11/20/2020 2:00PM

Next report scheduled: 11/24/2020

Cases Reported to Stark LHDs			
Data as of 11.20.2020 13:00			
Positive/Confirmed	7228		
Hospitalized	540	7.47%	
ICU Admissions	95	1.31%	
Deaths in Confirmed			
Cases	190	2.63%	
Probable Cases	636		
Deaths in Probable			
Cases	5		

Cases Reported to ODH		
Data as of 11.20.2020 14:00		
Positive/Confirmed	318,151	
Hospitalized*	23,958	7.53%
ICU Admissions*	4,360	1.37%
Deaths in Confirmed		
Cases	5,578	1.75%
Probable Cases	17,272	
Deaths in Probable		
Cases	377	

*Hospitalized & ICU includes confirmed & probable

Descriptive Statistics for Stark County Confirmed Cases

Gender			
	Confirme	Deaths	
Male	3110	43.0%	99
Female	4042	55.9%	91
Unknown	76	1.1%	0
Total	7228		190

Ethnicity			
	Hispanic	Non-Hisp	Unknown*
Count	189	3847	3192
%	3%	53%	44%

Race					
		Asian/Pacific			
	White	Black	Islander	Other	Unknown*
Count	4214	569	33	278	2134
% 58% 8% 0% 4% 30%					
*Unknown counts includes refused to answer responses					

Illness Information for Stark County Confirmed Cases-Cumulative Counts

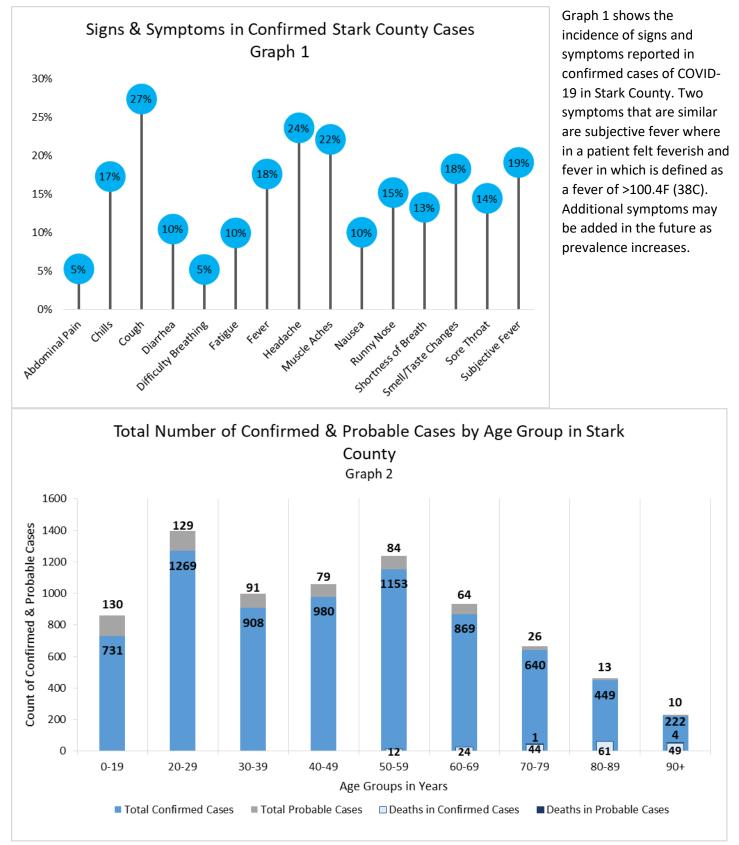
Hospitalized		
Yes	540	7.5%
No	6649	92.0%
Unknown	39	0.5%

If hospitalized, in ICU?		
Yes	95	18%
No	445	82%

Pre-existing Conditions		
Yes	1886	26%
No	5342	74%

Discharged from Hospital		
ICU	69	
Other	289	
Some cases may be discharged due to death.		

 ${}^{Page}2$

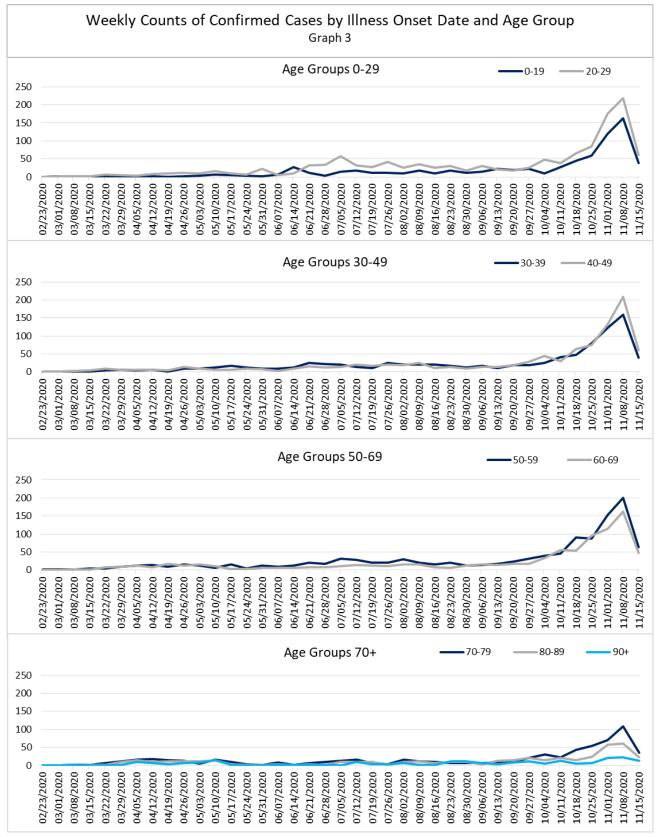


Graph 2 shows the cumulative number of laboratory-confirmed and probable cases and deaths in those cases by age group. There are ten probable cases and seven confirmed cases in which date of birth is currently unknown and not shown in graph above.

A joint collaboration between Stark County Public Health Agencies Final 11.20.2020

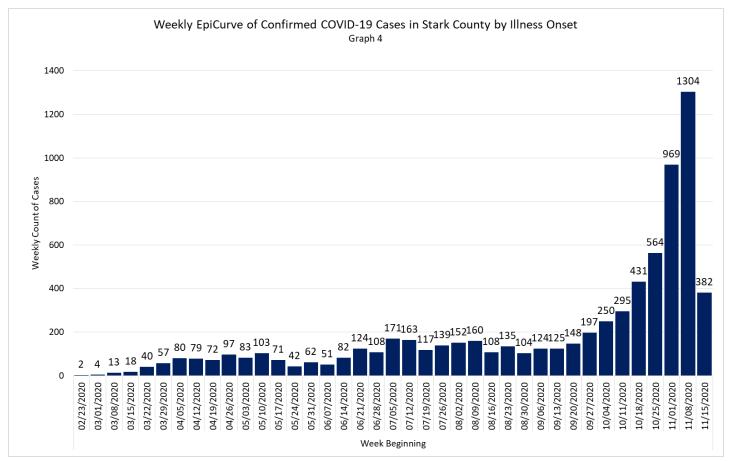
Page **3**

Graph 3 shows a breakdown of confirmed cases by week by age groups. There are ten probable cases and seven confirmed cases in which date of birth is currently unknown and not shown in graph below. As with all data contained in this report, caution is advised when looking at the past 2-3 weeks of data due to delays in testing results.

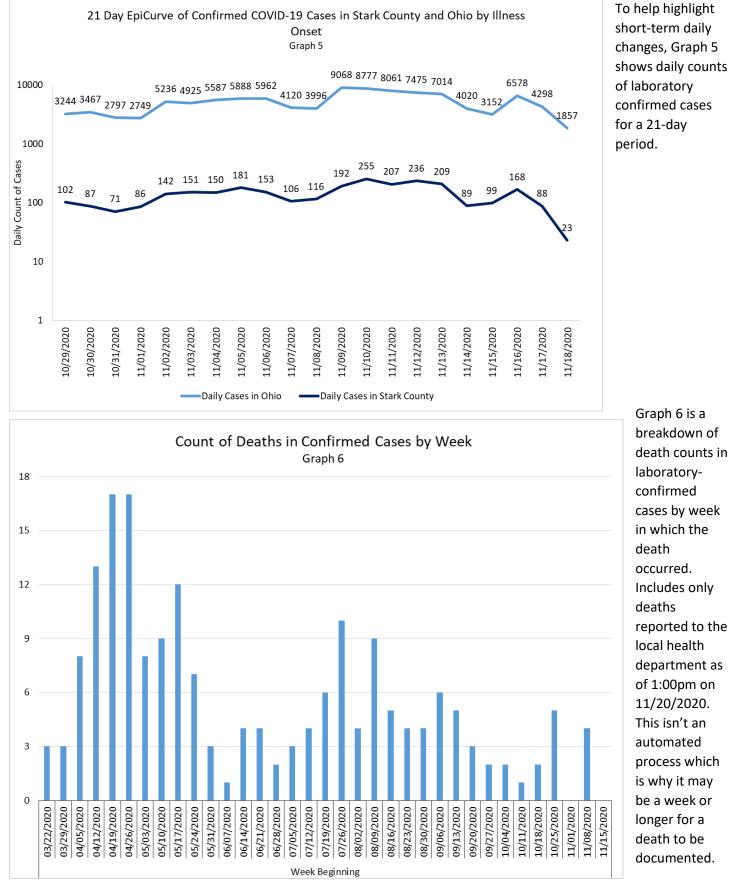


A joint collaboration between Stark County Public Health Agencies Final 11.20.2020

 $P_{age}4$



Graph 4 shows the EpiCurve which displays the total number of laboratory-confirmed cases per week, based on the illness onset date for Stark County. If the illness onset date is not available, the earliest known date is utilized, which could include the date the specimen was collected, the date of the test results or the date reported to the local health department. Counts will change as additional information is collected. Stark County's first confirmed case reported an illness onset date of 2/25/2020. This data only includes data up until 1:00 pm on 11/20/2020.

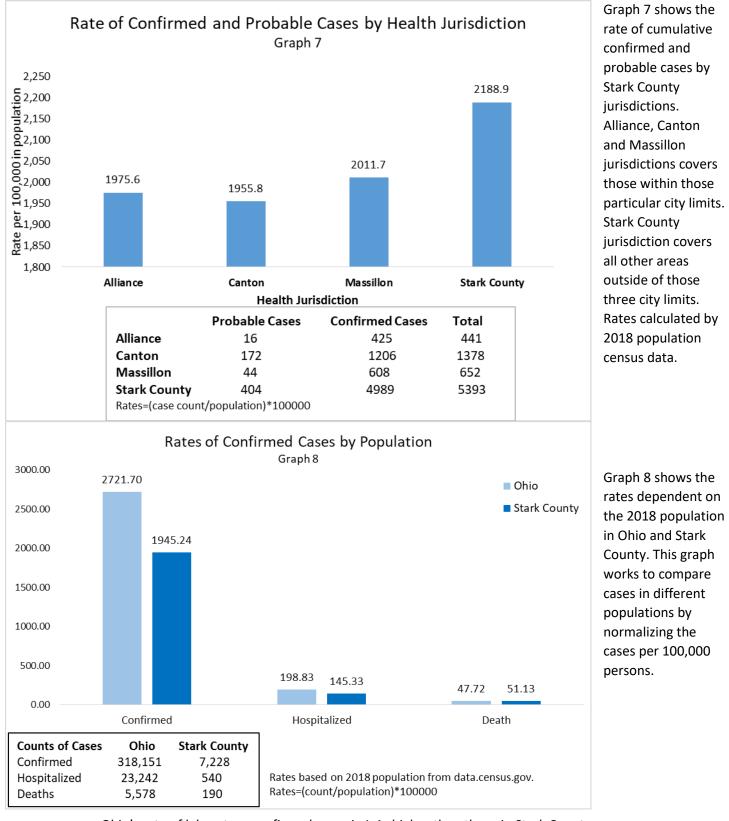


confirmed cases for a 21-day period.

> Graph 6 is a breakdown of death counts in laboratoryconfirmed cases by week in which the death occurred. Includes only deaths reported to the local health department as of 1:00pm on 11/20/2020. This isn't an automated process which is why it may be a week or longer for a death to be documented.

 ${}^{\sf Page}6$

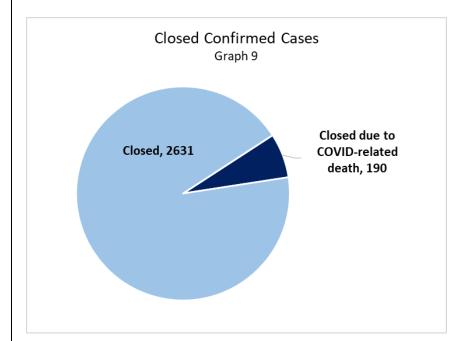
A joint collaboration between Stark County Public Health Agencies Final 11.20.2020



- Ohio's rate of laboratory confirmed cases is 1.4x higher than those in Stark County.
- Ohio's rate of laboratory confirmed cases who require hospitalization is 1.4x higher than Stark County's rate.
- Stark County's rate of death due to COVID-19 complications is 1.1x higher than Ohio's rate.

A joint collaboration between Stark County Public Health Agencies Final 11.20.2020

Page

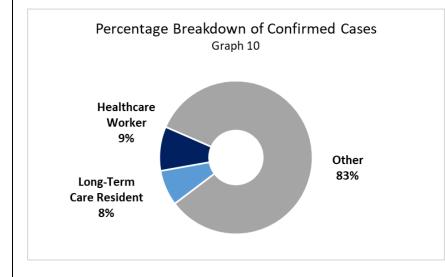


Graph 9 is the count of confirmed cases closed or closed due to death. Stark County has a total of 2821 cases closed of which 190 (6.7%) are due to death.

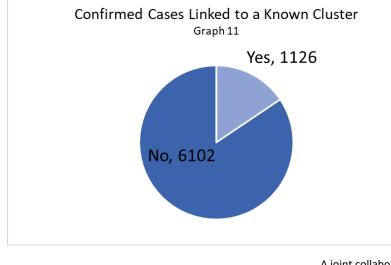
Cases can be closed for the following reasons:

- The person passed away. Can be either COVID-related or not COVID-related.
 - Symptoms have resolved in that case.

• The person is no longer being followed by the local health department.



Graph 10 shows a breakdown of categories in confirmed cases. Healthcare workers account for 9% of the confirmed cases while long-term care residents account for 8% of confirmed cases. The remaining 83% do not belong in either of those categories. The percentages are based off of those that were affirmatively indicated to be either a healthcare worker or long-term care resident.



A cluster is defined as 2 or more cases with a common time and place of exposure. In Stark County, commonly these are work place, congregate living or family event/party settings. Additionally, cases that were exposed to original case members of the cluster and they subsequently became ill are also then linked to the original cluster.

Page

Background from www.cdc.gov: Coronavirus disease 2019 (COVID-19) is a respiratory illness that can spread from person to person. The virus that causes COVID-19 is a novel coronavirus that was first identified during an investigation into an outbreak in Wuhan, China.

Confirmed

• Meets confirmatory laboratory evidence. NOTE: Asymptomatic infections are reportable as confirmed cases.

Probable

• Meets clinical criteria AND epidemiologic linkage with no confirmatory laboratory testing performed for SARS-CoV-2; OR

• Meets presumptive laboratory evidence AND either clinical criteria OR epidemiologic linkage; OR

• Meets vital records criteria with no confirmatory laboratory evidence for SARS-CoV2.

Counts and rates are based on date of illness onset. If onset date is unknown, the earliest known date is utilized. Any rates based on counts less than 10 are considered unreliable and caution should be exercised when interpreting. Due to testing restrictions, data may be skewed. Report compiled by Canton City Public Health.

Data is sourced from: coronavirus.ohio.gov, ODH data warehouse, and census.gov. "These data were provided by the Ohio Department of Health. The Department specifically disclaims responsibility for any analyses, interpretations or conclusions."

For information regarding test priorities, please visit: <u>https://coronavirus.ohio.gov/static/docs/COVID-19-Testing-</u> <u>Guidance.pdf</u>

For information regarding testing sites, please visit: <u>https://coronavirus.ohio.gov/wps/portal/gov/covid-19/testing-ch-centers/</u>

For more information on long-term care facilities including breakdown by facility and by resident/staff, please visit: https://coronavirus.ohio.gov/wps/portal/gov/covid-19/dashboards/long-term-care-facilities/cases https://coronavirus.ohio.gov/wps/portal/gov/covid-19/dashboards/long-term-care-facilities/cases

For information on Restart Stark, including guidance and resources for Stark County, please visit: <u>https://coronavirus-response-stark-county-resources-starkcountyohio.hub.arcgis.com/</u>

For information on the Ohio Public Health Advisory System, please visit: https://coronavirus.ohio.gov/wps/portal/gov/covid-19/public-health-advisory-system/

For information on testing Statewide, please visit: <u>https://coronavirus.ohio.gov/wps/portal/gov/covid-19/dashboards/key-metrics/testing</u>